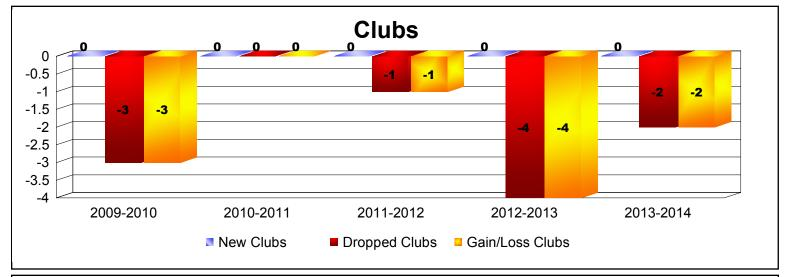
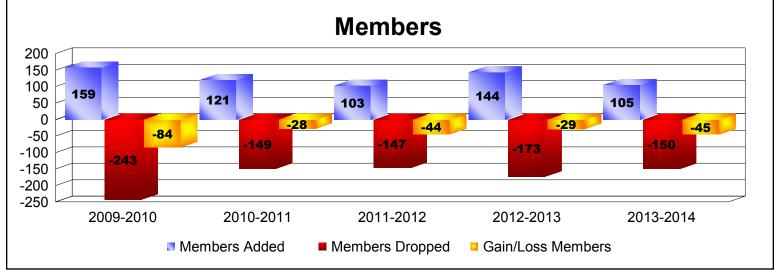
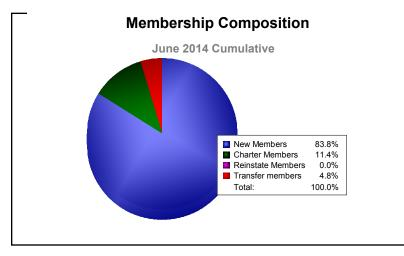
District 39 W IDAHO

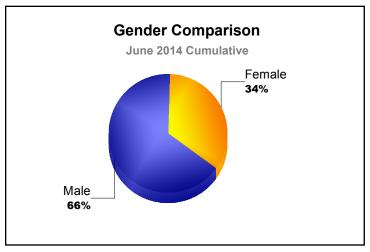
As of June 2014 Cumulative

| Year | New Clubs | Dropped Clubs | Gain/ Loss Clubs | New Members | Charter Members | Reinstate Members | Transfer Members | Total Member Added | Total Members Dropped | Gain/ Loss Members |
|-----------|--------------|------------------|------------------------|----------------|--------------------|----------------------|---------------------|--------------------------|-----------------------------|--------------------------|
| 2009-2010 | 0 | -3 | -3 | 147 | 0 | 2 | 10 | 159 | -243 | -84 |
| 2010-2011 | 0 | 0 | 0 | 107 | 0 | 5 | 9 | 121 | -149 | -28 |
| 2011-2012 | 0 | -1 | -1 | 95 | 0 | 3 | 5 | 103 | -147 | -44 |
| 2012-2013 | 0 | -4 | -4 | 108 | 0 | 15 | 21 | 144 | -173 | -29 |
| 2013-2014 | 0 | -2 | -2 | 88 | 12 | 0 | 5 | 105 | -150 | -45 |
| Average | 0 | -2 | -2 | 109 | 2 | 5 | 10 | 126 | -172 | -46 |



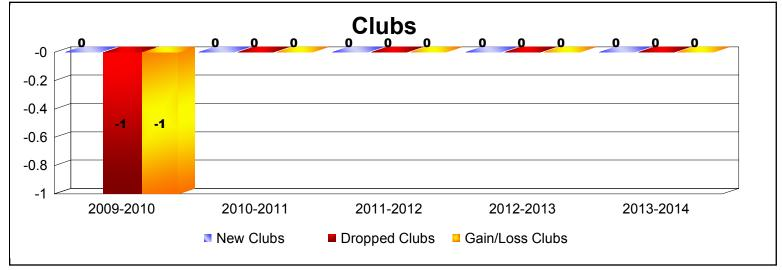


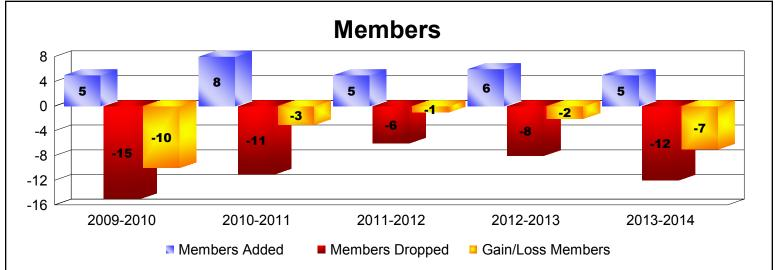


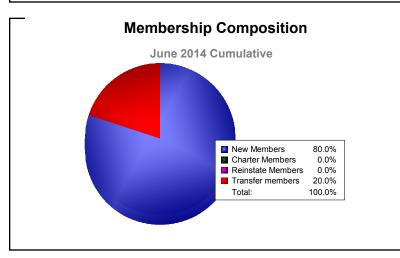


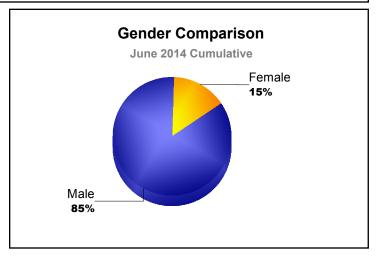
MBR0065 Page 1 of 2 9/2/2014 12:32:26PM

| Year | New Clubs | Dropped Clubs | Gain/ Loss Clubs | New Members | Charter Members | Reinstate Members | Transfer Members | Total Member Added | Total Members Dropped | Gain/ Loss Members |
|-----------|--------------|------------------|------------------------|----------------|--------------------|----------------------|---------------------|--------------------------|-----------------------------|--------------------------|
| 2009-2010 | 0 | -1 | -1 | 5 | 0 | 0 | 0 | 5 | -15 | -10 |
| 2010-2011 | 0 | 0 | 0 | 8 | 0 | 0 | 0 | 8 | -11 | -3 |
| 2011-2012 | 0 | 0 | 0 | 4 | 0 | 1 | 0 | 5 | -6 | -1 |
| 2012-2013 | 0 | 0 | 0 | 5 | 0 | 0 | 1 | 6 | -8 | -2 |
| 2013-2014 | 0 | 0 | 0 | 4 | 0 | 0 | 1 | 5 | -12 | -7 |
| Average | 0 | 0 | 0 | 5 | 0 | 0 | 0 | 6 | -10 | -5 |









MBR0065 Page 2 of 2 9/2/2014 12:32:26PM